Bluetooth Receiver Board (BRB) Series

Bluetooth Audio Receiver Board V5.0 & 2 x 3W Audio Amplifier– BRB3 (AA-AB41136)



Key Features:

- Bluetooth Ver5.0 (aptX HD)
- Bluetooth Pairing Cancellation
- •Supporting 2 x 3W Speaker Output
- Single-end Audio Signal Output
- Wide Power Supply Range
- Bluetooth LED Indicator
- Supporting Battery Power
- Reverse Polarity Protection

• Audio output distortion degree of 0.5% or less

• Size: 3.00 x 2.00 inches PCB Size **Distributors:**



HOBBYHIFILADEN



All these boards are per-tested with our power supply solution to comply with FCC and CE. For all customers who need those information, please contact our distributor or Sure Electronics. RoHS compliant will need an MOQ of 1000pcs per order.

Ready for:



Contact info • Email: info@sure-electronics.com



Overview

AA-AB41136 is a high performance Bluetooth Receiver Board employing Bluetooth Ver5.0 (aptX HD) module. It provides RCA output and line output for easy connection with audio amplifiers.

Besides power supply, BRB3 supports battery power, which ensures its portability and long playback time, making it perfectly suitable for **portable speakers, hotel audio, bookshelf audio, DIY audio, garden audio** and so on. In addition to Bluetooth receiver board, BRB3 can work as a stereo low power audio amplifier, which delivers 3W output power per channel into a 40hm load. That means, you can directly use the BRB3 to drive speakers for playing music without any need of an extra audio amplifier.

There is an antenna integrated in the Bluetooth module. What's more, connectors for external Bluetooth antenna and LED indicator are mounted on the board, so you can get a stable connection and an overview of the connection status even if the BRB3 is installed in a cabinet. To help customers with better control of the system, BRB3 is equipped with Bluetooth pairing cancellation function. You can cancel the pairing with a short press.

Electrical Specifications

Specifications typical @ +25°C, Powered by 12V DC, unless otherwise noted. Specifications subject to change without notice.

Parameter		Conditions	Min.	Тур.	Max.	Units
Power Supp	oly	-	5	12	32	VDC
Line Output		Max input volume	0	-	0.9	Vrms
Quiescent C	Current	Vin=12V	-	10	-	mA
Working Current		Vin=12V, No speaker output, BT connected, Minimum input volume	-	50	-	mA
Maximum Current		Vin=12V	-	-	0.7	А
BT Wireless Range	No external antenna connected	Open space, no interference	-	-	80	m
	External antenna connected	Open space, no interference	-	-	80	m
Operating Temperature*		-	10	20	50	°C
Storage Temperature*		-	-20	20	50	°C

*Notes: If you need industrial grade temperature, please contact with us.

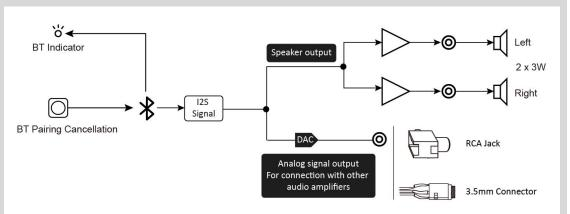
Model Selection Guide – Bluetooth Receiver Board Series

SKU	Model	Power Supply Range	APT-X	DSP	Stereo Output	Signal Output	Control Button	PCB Size
AA-AB41132	BRB2	DC 8-14V	-	-	-	Analog	-	3" x 2"
AA-AB41136	BRB3	DC 5-32V	HD	-	•	Analog	-	3" x 2"
AA-AB41155	BRB4	DC 9-24V	-	-	External Line Level DAC	Analog	•	3.6" x 2.7"
AA-AB41158	BRB6P	DC 12-24V	-	-	External Line Level DAC	Analog	•	5" x 2.3"

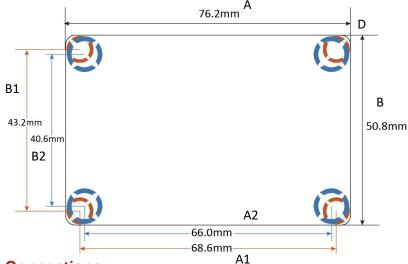
Notes: • means this function is available. - means this function is not available.

BRB3 mploys Bluetooth V5.0 module and is integrated with built-in antenna. Besides, they all provide connectors for external Bluetooth antenna.

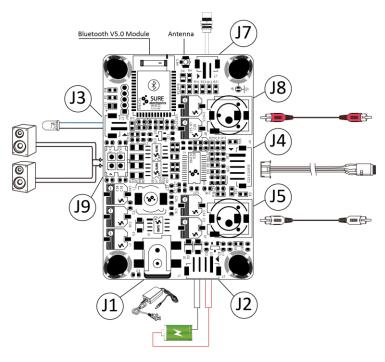
Block Diagram



Mechanical Dimensions



Connections



Power Supply

Power A	dapte
---------	-------

J1, 5.5mm/2.1mm DC Jack - Outer Inner 🕀

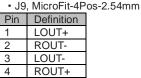
Battery Power Connector:

· J2, PH-4Pos-2mm				
Pin	Definition			
1	BATT			
2	BATT			
3	GND			
4	GND			

It is recommended to use WONDOM Battery Charging, Balance and Protection Board (BCPB series) to power BRB3.

Audio Output

Speaker Output:



This BRB3 can work as a 2 x 3W audio amplifier to drive speakers for audio playback. You can find the speaker cable in the Functional Cables Kit for BRB3 (AA-AA11435).

Dimensions	inch/mm
Α	3.0/76.2
A1	2.7/68.6
A2	2.6/66.0
В	2.0/50.8
B1	1.7/43.2
B2	1.6/40.6
D	0.12/3.1

Notes:

Audio Input

Bluetooth Input:

Bluetooth Ver5.0 Module

the Bluetooth module.

PAIRED DEVICES

6

Antenna

There is an antenna equipped in

WONDOM aptX HD

devices, 'aptX HD' would be shown

When connected with Android

External Antenna Connector:

when successfully paired.

Connected for media audio

· Two kinds of mounting holes on one board

· All dimensions are typical in inches (mm)

• Tolerance $x.xx = \pm 0.02 (\pm 0.50)$

Control

Bluetooth Pairing Cancellation Connector:

· J7, PH-2Pos-2mm

Pin	Definition			
1	Pairing			
2	3.3V			
Vou can find the D				

You can find the Bluetooth pairing cancellation cable with a button in the Functional Cables Kit for BRB3 (AA-AA11435).

Short press the button to cancel Bluetooth pairing.

LED Indicator

External Bluetooth LED Indicator Connector:

 J3, PH-2Pos-2mm 				
Pin	Definition			

BT LED 3.3V

You can find the Bluetooth LED indicator cable in the Functional Cables Kit for BRB3 (AA-AA11435).

When Bluetooth is paired, the LED will be ON; When Bluetooth is searching, the LED will BLINK.

Cables

Basic Cables: There is no basic cable in the package.

Functional Cables Kit for BRB3 (AA-AA11435) Includes: Speaker Cable x 1 Bluetooth Pairing Cancellation cable x 1 3.5mm output connector cable x 1 PH 4pin cable x 1 Bluetooth LED Indicator x 1 Bluetooth Antenna x 1



Sure Electronics Make Your Audio Application Simple!

NO.9, Weidi Road, Xianlin University City, Qixia District, Nanjing, Jiangsu Province, P.R.C

www.wonodm.com store.sure-electronics.com Email: info@sure-electronics.com Skype: sureelectronics

J8, Right Channel

 J4, PH-5Pos-2mn 				
Pin	Definition			
1	INR			
2	AGND			
3	INL			
4	NC			
5	NC			
Vou	oon find the '	5 5		

You can find the 3.5mm output connector cable in the Functional Cables Kit for BRB3 (AA-AA11435).

If you want to install the BRB3 in a cabinet, you can use an external antenna. You can find it in the Functional Cables Kit for BRB3 (AA-AA11435).

Analog Signal Output

RCA Output: · J5, J8, RCA connector J5, Left Channel

3.5mm Line Output:

Г

Pin	Definition	
1	INR	
2	AGND	
3	INL	
4	NC	
5	NC	
Υουι	can find the '	3 5mm